FLIR GF-Series

Ergonomically designed and full featured



All FLIR GF-Series thermal imaging cameras are designed to be used several hours per day. They all contain a number of useful features that will help you to do your inspections more efficiently and to detect the smallest of gas leaks or thermal anomaly.



High sensitivity

The GF-Series allow you to see temperature differences as small as 0.015°C. Ideal for detecting the smallest anomalies in electrical or other industrial installations.



Tiltable viewfinder

The high-resolution viewfinder is tiltable and can be adapted to the individual user. It is ideal for outdoor use or when the LCD screen is not used.



Large LCD screen

Super size 4.3" foldable high-quality LCD screen allows you to see the smallest details and temperature differences.



Multi-angle handle with integrated direct access buttons

A turnable control grip allows you to use the camera in the most comfortable position. The buttons and joystick to control the camera are integrated in this handle and always stay right underneath your fingertips.



Programmable direct access button

For increased flexibility the operator can program a button located on the top of the camera for direct access to favorite functions.



Large number of analysis tools

Movable spotmeters, line profiles, areas and many more allow for detailed thermal analysis.



MPEG-4 video

Create visual and infrared non radiometric MPEG-4 video files.



High quality visual camera

An integrated 3.2 megapixel visual camera for generating crisp visual images in all conditions.



Laser Pointer

Helps you associate the hot or cold spot in the IR image with the real physical target in the field.



Flexible interfaces

Easy access to digital video connection, USB, and a direct connection to charge the battery inside the camera.



Built-in GPS

GPS allows to georeference infrared images to determine their geographic location.



Wireless connectivity

Connect to smartphone or tablet via a Wi-Fi USB adapter, use the FLIR Tools mobile app (Apple iOS and Android) for processing and sharing results as well as for remote control.



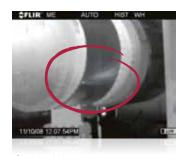
Radiometric IR video streaming

16 bit radiometric IR video can be streamed to a PC (via USB) running the FLIR software.



High Sensitivity Mode (HSM)


Further enhances the sensitivity of the camera so that the smallest gas leaks can be detected (FLIR GF304, GF306, FLIR GF320 and FLIR GF346).



Gas leak in a petrochemical plant



High Sensitivity Mode On

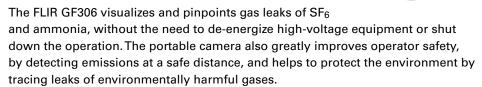


Connect to smartphone or tablet via a Wi-Fi USB adapter and use the FLIRTools mobile app (Apple iOS and Android) for processing and sharing results as well as for remote control.



FLIR GF306

Optical gas imaging especially of SF₆ and ammonia



SF₆ is used in the electric power industry as an insulator and quenching medium for gas-insulated substations and circuit breakers. Ammonia is produced in ammonia plants, and is used mainly for the production of fertilizers.



Cooled detector

The FLIR GF306 contains a cooled Quantum Well Infrared Photodetector (QWIP). This highly sensitive detector visualizes gases in the 10.3 – 10.7 micrometer waveband. It will not only make gases, but also the smallest of temperature differences, clearly visible.



Temperature range

The FLIR GF306 visualizes temperatures from -40°C to +500°C.



Dual use

The FLIR GF306 can be used both for finding gas leaks and maintenance inspections.



Available lenses

The FLIR GF306 comes either with a fixed 14.5° lens or with a fixed 24° lens. A version with interchangeable lenses is also available but requires a US Department of State license.

The FLIR GF306 detects the following gases:


- Sulfur Hexafluoride (SF6)
- Acetyl Chloride
- Acetic Acid
- Allyl Bromide
- Allyl Chloride
- Allyl Fluoride
- Ammonia (NH3)
- Bromomethane
- Chlorine Dioxide
- Ethyl Cyanoacrylate
- Ethylene
- Furan

- Hydrazine
- Methylsilane
- Methyl Ethyl Ketone
- Methyl Vinyl Ketone
- Propenal
- Propene
- Tetrahydrofuran
- Trichloroethylene
- Uranyl Fluoride
- Vinyl Chloride
- Vinyl Cyanide
- Vinyl Ether


Industries:




Petrochemical & chemical industries



Electrical Utility





Captured SF_6 leak

FLIR GF304 / GF306 / GF320 / GF346

Technical specifications

Camera specific

	GF304	GF306	GF320	GF346
Imaging and optical data				
Focal Plane Array (FPA) / Spectral range	Cooled QWIP / 8.0–8.6 µm	Cooled QWIP / 10.3–10.7 µm	Cooled InSb / 3.2–3.4 µm	Cooled InSb / Built-in cold band pass filter 4.52 - 4.67 µm
Measurement				
Accuracy	$\pm 1^{\circ}$ C for temperature range (0-100 °C) or $\pm 2\%$ of reading for temperature range (> +100 °C)	$\pm 1^{\circ}$ C for temperature range (0-100 °C) or $\pm 2\%$ of reading for temperature range (> ± 100 °C)	$\pm 1^{\circ}$ C for temperature range (0-100 °C) or $\pm 2\%$ of reading for temperature range (> ± 100 °C)	+/- 1 °C or +/- 1% of reading for temperature range 0° C to +300 °C
Measurement range	-20°C to +500°C	-40°C to +500°C	-40°C to +350°C	-20°C to +300°C
Power system	2 have at 2500 and twice loss	2 have at 2000 and the incluse	2 h 250C	2 h at 2500 and tomical
Battery operating time	> 3 hours at 25°C and typical use	> 2 hours at 25°C and typical use	> 3 hours at 25°C and typical use	> 3 hours at 25°C and typical use
Start-up time	Typically 8 min. @ 25°C	Typically 10 min. @ 25°C	Typically 7 min. @ 25°C	Typically 7 min. @ 25°C
F :				
Environmental data Operating temperature range	-20°C to +40°C	-20°C to +40°C	-20°C to +50°C	-20°C to +50°C
operating temperature range	20 0 10 140 0	20 0 10 140 0	20 0 10 130 0	20 0 10 130 0
Gas detection				
Gases	• R404A • R407C • R410A • R134A • R417A • R422A • R507A • R143A • R125 • R245fa	Sulfur Hexafluoride (SF ₆) Acetyl Chloride Acetic Acid Allyl Bromide Allyl Chloride Allyl Fluoride Allyl Fluoride Ammonia (NH3) Bromomethane Chloride Dioxide Ethyl Cyanoacrylate Ethylene Furan Hydrazine Methylsilane Methyl Silane Methyl Vinyl Ketone Propenal Propena Propenal Propene Tetrahydrofuran Trichloroethylene Uranyl Fluoride Vinyl Cyanide Vinyl Cyanide Vinyl Ether	Benzene Ethanol Ethylbenzene Heptane Hexane Isoprene Methanol MEK MIBK Octane Pentane I-Pentene Toluene Xylene Butane Ethane Methane Propane Ethylene Propylene	Acetonitrile Acetyl cyanide Arsine Bromine isocyanate Butyl isocyanide Carbon monoxide Chlorine isocyanate Chlorodimethylsilane Cyanogen bromide Dichloromethylsilane Ethenone Ethyl thiocyanate Germane Hexyl isocyanide Ketene Methyl thiocyanate Nitrous oxide Silane



Automatic (one Touch) and Manual Focus w/ 1 to 8 Continuous Digital Zoom helps you to deliver the perfect picture at ease.



Tiltable, flip-out $4.3^{\prime\prime}$ High Contrast Color LCD allows you to view targets more safely from any angle.

General specifications

General specifications	
Imaging and optical data	
Field of view (FOV) / Minimum focus distance	14.5° lens: 14.5° x 10.8° / 0.5m 24° lens: 24° × 18° / 0.3 m
F-number	1.5
Focus Zoom	Automatic (one touch) or manual (electric or on the lens) 1–8× continuous, digital zoom
Digital image enhancement	Noise reduction filter, High Sensitivity Mode (HSM)
IR resolution	320 × 240 pixels <15 mK @ +30°C
Thermal sensitivity / NETD Sensor cooling	Stirling Microcooler (FLIR MC-3)
Electronics and data rate	
Full frame rate	60 Hz
Image presentation	
Display	Built-in widescreen, 4.3 in. LCD, 800 × 480 pixels
Viewfinder Automatic image adjustment	Built-in, tiltable OLED, 800 × 480 pixels Continuous/manual; linear or histogram based
Manual image adjustment	Level/span
Image modes	IR-image, visual image, High Sensitivity Mode (HSM)
Measurement analysis	40
Spotmeter Area	10 5 boxes with max./min./average
Profile	1 live line (horizontal or vertical)
Difference temperature Reference temperature	Delta temperature between measurement functions or reference temperature Manually set or captured from any measurement function
Emissivity correction	Variable from 0.01 to 1.0 or selected from editable materials list
Measurement corrections	Reflected temperature, distance, atmospheric transmission, humidity, external optics
Set-up	laud assa
Menu commands	Level, span Auto adjust continuous/manual/semi-automatic
	Zoom
	Palette Start/stop recording
	Store image
	Playback/recall image
Color palettes Set-up commands	Iron, Gray, Rainbow, Arctic, Lava, Rainbow HC 1 programmable button, overlay recording mode, local adaptation of units, language, date and time formats
·	r programmable bacteri, overlay recording mede, recall adaptation of amic, language, date and amic formation
Storage of images Image storage type	Removable SD or SDHC Memory Card, two card slots
Image storage capacity	> 1200 images (JPEG) with post process capability per GB on memory card
Image storage mode	IR/visual images Visual image can automatically be associated with corresponding IR image
Periodic image storage	Every 10 seconds up to 24 hours
File formats GPS	Standard JPEG, 14 bit measurement data included Location data automatically added to every image from built-in GPS
	Location data automatically added to every image from bullicin of 5
Video recording and streaming Non radiometric IR-video recording	MPEG4 (up to 60 minutes/clip) to memory card.
	Visual image can automatically be associated with corresponding recording of non radiometric IR-video.
Visual video recording Radiometric IR-video streaming	MPEG4 (25 minutes/clip) to memory card Full dynamic to PC using USB or WLAN
Non radiometric IR-video streaming	RTP/MPEG4
Visual video streaming	MPEG4 using Wi-Fi Uncompressed colorized video using USB
	oneompressed colonized video daing oob
Digital camera Built-in digital camera	3.2 Mpixel, auto focus, and two video lamps
	5.2 Wipixer, auto rocus, and two video ramps
Laser pointer Laser	Activated by dedicated button
Data communication interfaces	· · · · · · · · · · · · · · · · · · ·
WLAN	Peer to peer (adhoc) for iOS or infrastructure (network) for Android
USB	USB-A: Connect external USB device (e.g. memory stick) USB Mini-B: Data transfer to and from PC
USB, standard	USB Mini-B: 2.0 High Speed
Video	Digital Video Output (image)
Power system	
Battery type Battery voltage	Rechargeable Li lon battery 7.2 V
Charging system	In camera (AC adapter or 12 V from a vehicle) or 2-bay charger
Environmental data	
Storage temperature range	-30°C to +60°C
Humidity (operating and storage) EMC	IEC 68-2-30/24 h 95% relative humidity +25°C to +40°C (2 cycl) EN61000-6-4 (Emission)
-	EN61000-6-2 (Immunity)
	FCC 47 CFR Part 15 class A (Emission)
Encapsulation	EN 61 000-4-8, L5 IP 54 (IEC 60529)
Bump	25 g (IEC 60068-2-29)
Vibration	2 g (IEC 60068-2-6)
Physical data Camera weight, incl. lens and battery	2.48 kg
Battery weight	0.24 kg
Cameras size, incl. lens (L × W × H)	306 × 169 × 161 mm
Tripod mounting Housing material	Standard, ¼"-20 Aluminium, Magnesium
Grip material	TPE Thermoplastic Elastomers
Scope of delivery	
I hormal imaging camera Hard transport case	Battery charger Battery 2 ea. Calibration Certificate Downloads brochure ELIR Tools PC software CD-ROM

Scope of delivery

Thermal imaging camera, Hard transport case, Battery charger, Battery, 2 ea., Calibration Certificate, Downloads brochure, FLIR Tools PC software CD-ROM, FLIR VideoReport™ PC software CD-ROM, HDMI-DVI cable, HDMI-HDMI cable, Lens cap (mounted on lens), Memory card, Memory card adapter, Power supply, incl. multi-plugs, Printed Getting Started Guide, Printed important information guide, Registration card, Service & training brochure, Shoulder strap, USB cable, User documentation CD-ROM, Wi-Fi USB micro-adapter (depending on CE and FCC regulations regarding wireless equipment for your country)



The following accessories are available for all GF-Series thermal imaging cameras

Power



Battery [1196209]

Extra high capacity battery for the thermal imaging camera.



Battery charger, incl. power supply with multi plugs

[T197692]

Stand-alone 2-bay battery charger, including power supply with multi plugs.



Power supply, incl. multi plugs

[T910814]

Power supply, including multiple plugs, to charge the battery when it is inside the camera or in the battery charger.



Cigarette lighter adapter kit, 12 VDC, 1.2 m.

[1910490]

This cable is used to power the thermal imaging camera or to charge the battery from the cigarette lighter socket in a car.

Storage



Adapter, SD memory card to USB

[1910475]

Easy to install and use; no additional driver installation required for Windows ME, 2000 and XP. Driver included for Windows 98SE.



Memory card micro-SD with adapters

Micro-SD Card for data storage (e.g. images)

[T910737]





USB cable Std A <-> Mini-B

[1910423]

This cable is used to connect the thermal imaging camera with a computer, using the USB protocol.



HDMI to DVI cable 1.5 m

[T910816]

This cable is used to connect the thermal imaging camera with an external display.



HDMI to HDMI cable 1.5 m

[T910815]

This cable is used to connect the thermal imaging camera with an external display.

Transport



Hard transport case for FLIR GF3xx-Series

[T197555]

Hard transport case for FLIR GF3xx-Series

Miscellaneous



Heat Shield for FLIR GF309 only Heat shield for the FLIR GF309. [T197482]



Wi-Fi USB adaptor

[T951387]

Wi-Fi USB adaptor for wireless connection between the thermal imaging camera and external equipment.